ZERO The Vacuum Sealer

BUILT-IN VACUUM SEALER

TECHNICAL DETAILS

Available in three heights: 45, 36 or 15 cm.

2) Depending on the version, the internal chamber is big enough to contain traditional glass jars. Alternatively, it can be connected to external containers by means of the special adaptor provided.

3) Indispensable for vacuum cooking, Zero extends the storage life of food, both solid and liquid, up to fivefold.

4) Just like the automotive Bosch Pump, Zero transforms this power into the first domestic professional-standard built-in vacuum sealer.



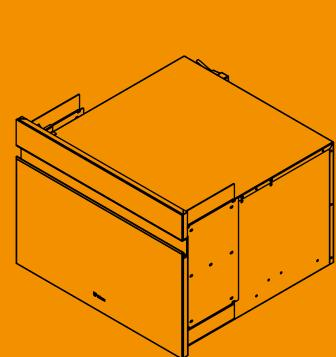
TECHNICAL SPECIFICATIONS ZERO 45

	EERO IS
Voltage	120 V / 60 Hz / 1PH
Vacuum pump	8 m3/h
Vacuum pump capacity	2.113,38 Gal/H
Vacuum pump rate	450/680 W
Vacuum chamber volume	14 liters
Vacuum chamber dimension	W 12 29/32 in x H 5 15/64 in x D 12 3/4 in
Max.sealable width	11.8 inches
Vacuum capacity	99.9%
Residual pressure	<10 mbar
Chamber in	AISI 304 - 18/10 stainless steel
Made of	AISI 304 - 18/10 stainless steel
Vacuum level number	4 (Delicate / MIN / MED / MAX)
Absolute final pressure	Delicate = <700 mbar (10.152 psi)
	MIN= <300 mbar (4.351psi)
	MED= <170 mbar (2.465psi)
	MAX= <10mbar (0.145 psi)
Max. power rate	730 W
Useful lenght of weld	11 13/16 in
Maximum side of the envelopes	L 11 13/16 in x H 13 25/32 in
Net weight	105 lb
Maximum operating drawer extract	ion 191/16 in
Max. absorbed power	500 W
Dimensions recessed element	Standard drawer module
	H 17 23/32 in x W 23 5/8 in
	Dimensions
	W 23 1/2 in x D 23 5/8 in x H 17 23/32
 Net machine weight	105.8 lbs

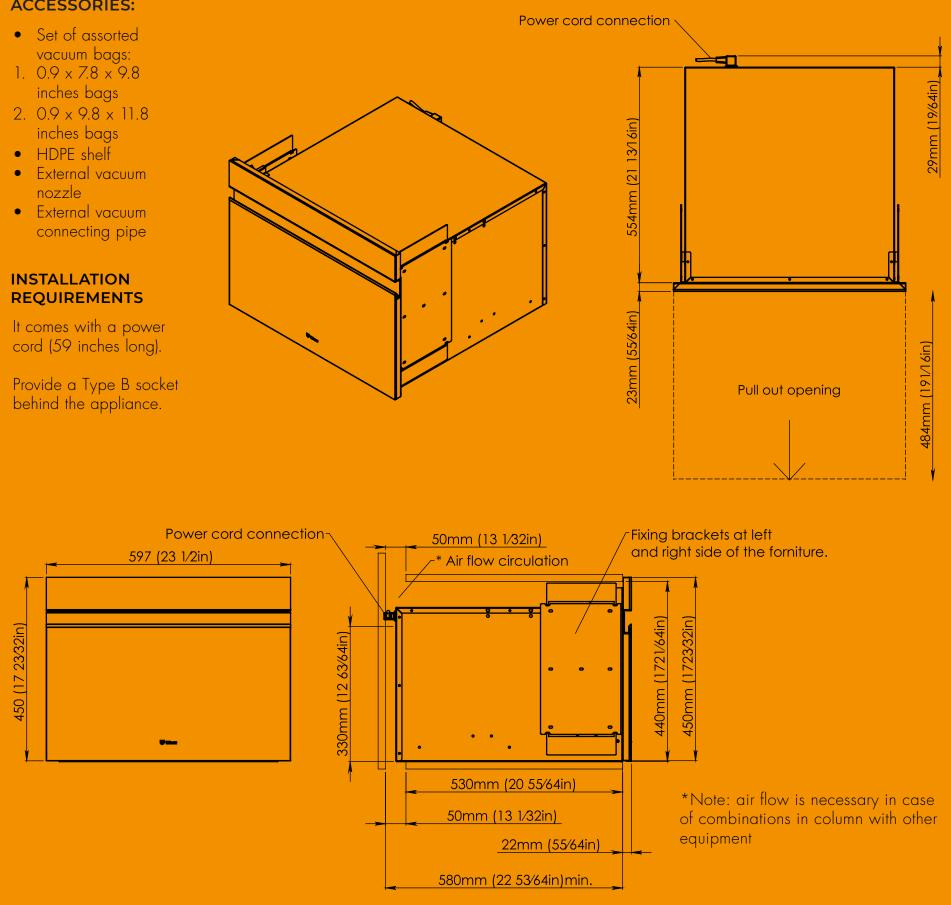
STANDARD **ACCESSORIES:**

- inches bags
- inches bags

- connecting pipe



ZERO 45 BUILT IN



FINISHES

All Zero models can be customized with the following finishes: stainless steel, black glass, and De Castelli finishes

TECHNICAL SPECIFICATIONS ZERO 36

	ZLRO JU
Voltage	120 V / 60 Hz / 1PH
Vacuum pump	8 m3/h
Vacuum pump capacity	2.113,38 Gal/H
Vacuum pump rate	450/680 W
Vacuum chamber volume	14 liters
Vacuum chamber dimension	W 12 29/32 in x H 5 15/64 in x D 12 3/4 in
Max.sealable width	11.8 inches
Vacuum capacity	99.9%
Residual pressure	<10 mbar
Chamber in	AISI 304 - 18/10 stainless steel
Made of	AISI 304 - 18/10 stainless steel
Vacuum level number	4 (Delicate / MIN / MED / MAX)
Absolute final pressure	Delicate = <700 mbar (10.152 psi)
	MIN= <300 mbar (4.351psi)
	MED= <170 mbar (2.465psi)
	MAX= <10mbar (0.145 psi)
Max. power rate	730 W
Useful lenght of weld	11 13/16 in
Maximum side of the envelopes	L 11 13/16 in x H 13 25/32 in
Net weight	99 lb
Maximum operating drawer extract	tion 19 1/16 in
Max. absorbed power	500 W
Dimensions recessed element	Standard drawer module
	H 14 11/64 in x W 23 5/8 in
	Dimensions
	W 23 1/2 in x D 23 5/8 in x H 5 15/64 i
Net machine weight	99.2 lbs

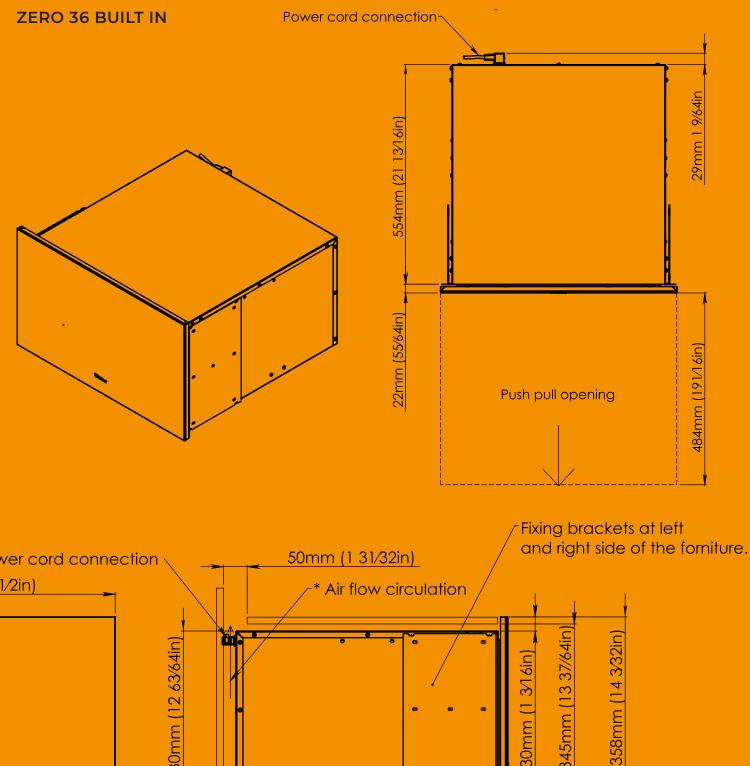
STANDARD **ACCESSORIES:**

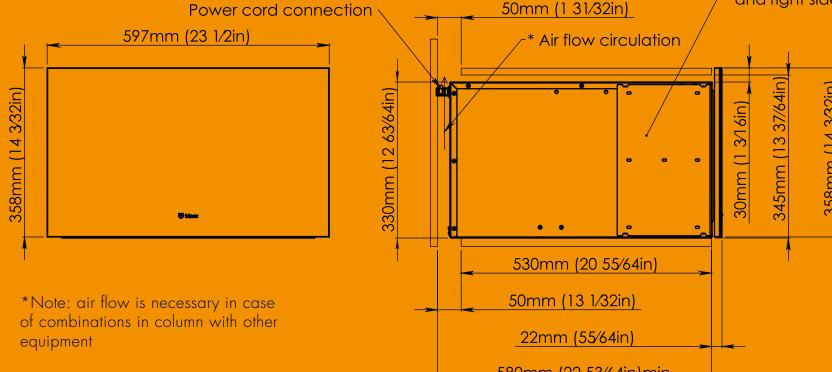
- Set of assorted vacuum bags:
- 1. 0.9 x 7.8 x 9.8 inches bags
- 2. 0.9 x 9.8 x 11.8 inches bags
- HDPE shelf
- External vacuum nozzle
- External vacuum connecting pipe

INSTALLATION REQUIREMENTS

It comes with a power cord (59 inches long).

Provide a Type B socket behind the appliance.





FINISHES

All Zero models can be customized with the following finishes: stainless steel, black glass, and De Castelli finishes

580mm (22 53/64in)min.

TECHNICAL SPECIFICATIONS	ZERO 15
Voltage	120 V / 60 Hz / 1PH
Vacuum pump	3 m3/h
Vacuum pump capacity	792,52 Gal/H
Vacuum pump rate	100/150 W
Vacuum chamber volume	7 liters
Vacuum chamber dimension	W 12 29/32 in x H 2 33/64 in x D 12 3/4 in
Max.sealable width	11.8 inches
Vacuum capacity	99.9%
Residual pressure	<10 mbar
Chamber in	AISI 304 - 18/10 stainless steel
Made of	AISI 304 - 18/10 stainless steel
Vacuum level number	4 (Delicate / MIN / MED / MAX)
Absolute final pressure	Delicate = <700 mbar (10.152 psi)
	MIN= <300 mbar (4.351psi)
	MED= <170 mbar (2.465psi)
	MAX= <10mbar (0.145 psi)
Max. power rate	400 W
Useful lenght of weld	11 13/16 in
Maximum side of the envelopes	L 11 13/16 in x H 13 25/32 in
Net weight	79 lb
Maximum operating drawer extracti	on 191/16 in
Max. absorbed power	360 W
Dimensions recessed element	Standard drawer module
	H 5 29/32 in x W 23 5/8 in

Dimensions

W 23 1/2 in x D 23 5/8 in x H 5 19/32 in

Net machine weight 79.3 lbs

FINISHES

All Zero models can be customized with the following finishes: stainless steel, black glass, and De Castelli finishes

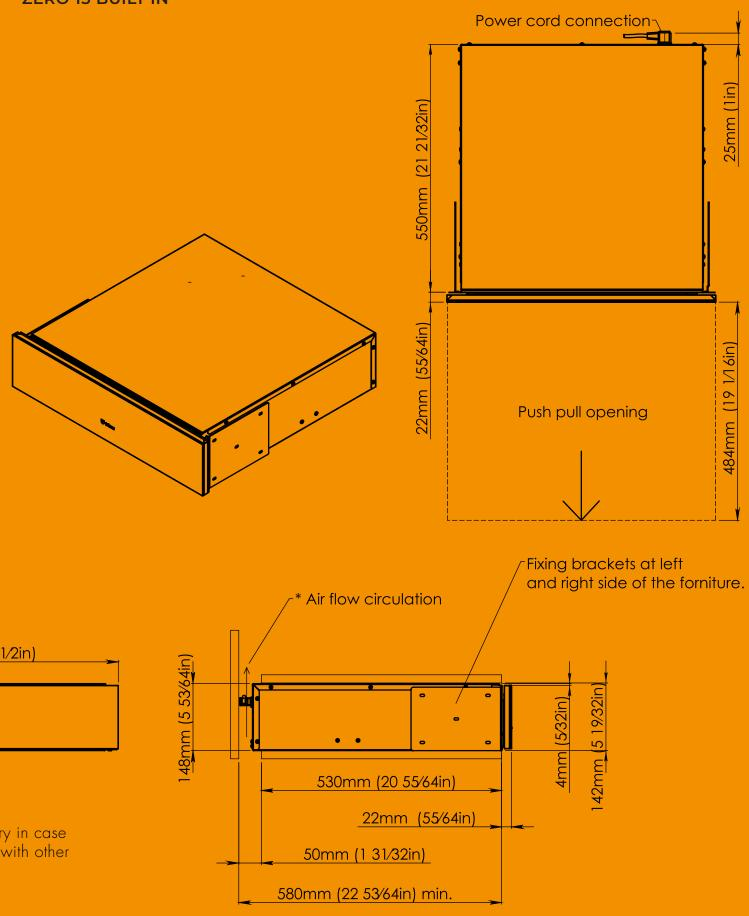
STANDARD ACCESSORIES:

- Set of assorted vacuum bags:
- 1. 0.9 x 7.8 x 9.8 inches bags
- 2. 0.9 x 9.8 x 11.8 inches bags
- HDPE shelf
- External vacuum nozzle
- External vacuum connecting pipe

INSTALLATION REQUIREMENTS

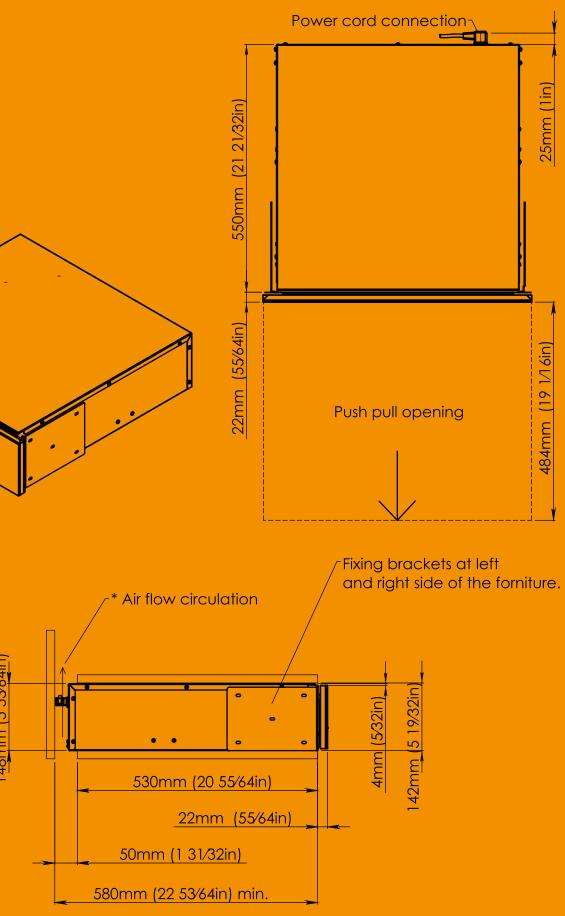
It comes with a power cord (59 inches long).

Provide a Type B socket behind the appliance.





*Note: air flow is necessary in case of combinations in column with other equipment



ZERO 15 BUILT IN